

QUARTERLY STATEMENT – JANUARY – MARCH 2019

April 30th, 2019



- Q1 2019 OVERVIEW

-1 C.A.R.E.+ STRATEGY: EXECUTION START -4 PRICING: POSITIVE

-2 consumer: strong performance --

-5 TESA: GROWTH DESPITE HEADWINDS

-3 la prairie: excellent momentum -6 guidance: confirmed





OUR COMMITMENT COMPETITIVE SUSTAINABLE GROWTH



April 30, 2019 | Quarterly Statement January - March 2019Page 3© Beiersdorf AG. This document contains confidential information which is legally privileged.

GROUP – SALES RESULTS

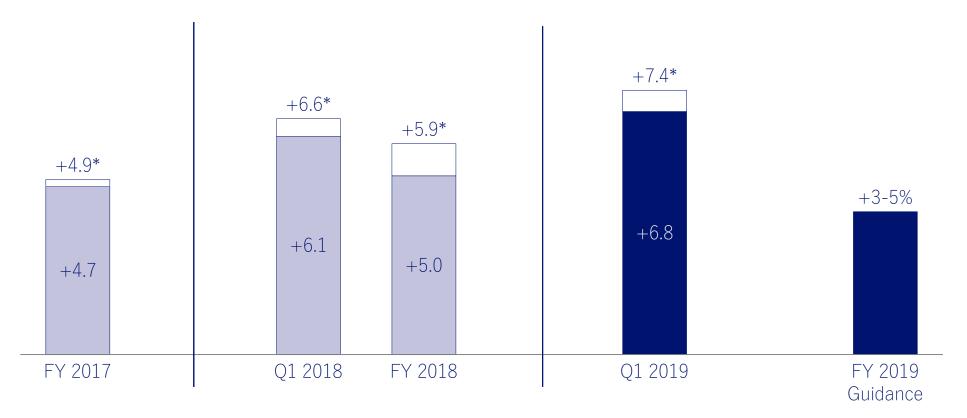
	SALES Q1 2018	SALES Q1 2019	NOMINAL GROWTH	ORGANIC GROWTH
CONSUMER	€1,478 million	€1,598 million	+8.1%	+6.8%
TESA	€329 million	€349 million	+6.3%	+2.2%
GROUP	€1,807 million	€1,947 million	+7.8%	+6.0%

- POSITIVE FX AND ACQUISITIONS SUPPORT NOMINAL GROWTH
- GROWTH AT TESA IN SPITE OF SLOWED AUTOMOTIVE DEMAND



CONSUMER – GROWTH

ORGANIC SALES GROWTH IN %



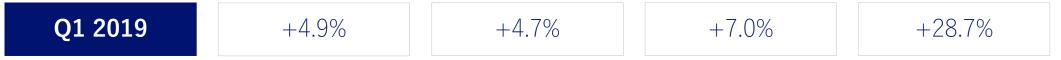
*Consumer organic sales growth if sales in Argentina had been calculated at constant FX rates.

April 30, 2019 | Quarterly Statement January - March 2019

Page 5 © Beiersdorf AG. This document contains confidential information which is legally privileged.

CONSUMER – BRANDS







CONSUMER – EUROPE

	SALES Q1 2018	SALES Q1 2019	NOMINAL GROWTH	ORGANIC GROWTH
WESTERN EUROPE	€614 million	€655 million	+6.7%	+6.2%
EASTERN EUROPE	€151 million	€149 million	-1.7%	+1.3%
EUROPE	€765 million	€804 million	+5.1%	+5.3%

- GERMANY AND AUSTRIA VERY POSITIVE; POLAND, ITALY AND SPAIN SOFTER
- LA PRAIRIE A MEANINGFUL GROWTH CONTRIBUTOR
- EASTERN EUROPE UP DESPITE HIGH MULTI-YEAR COMPS



CONSUMER – AMERICAS

	SALES Q1 2018	SALES Q1 2019	NOMINAL GROWTH	ORGANIC GROWTH
NORTH AMERICA	€110 million	€123 million	+11.8%	+3.7%
LATIN AMERICA	€137 million	€143 million	+4.0%	+5.0%
AMERICAS	€247 million	€266 million	+7.5%	+4.4%

• NORTH AMERICA UP DESPITE HIGH COMPS

• BRAZIL MATERIALLY IMPROVED, MEXICO CONTINUED TO BE STRONG

*Organic sales growth if sales in Argentina had been calculated at constant FX rates:

- Latin America: +12.0%
- Americas: +8.1%

April 30, 2019 | Quarterly Statement January - March 2019

Page 8 © Beiersdorf AG. This document contains confidential information which is legally privileged.



CONSUMER – AFRICA/ASIA/AUSTRALIA

	SALES Q1 2018	SALES Q1 2019	NOMINAL GROWTH	ORGANIC GROWTH
A/A/A	€466 million	€528 million	+13.3%	+10.6%

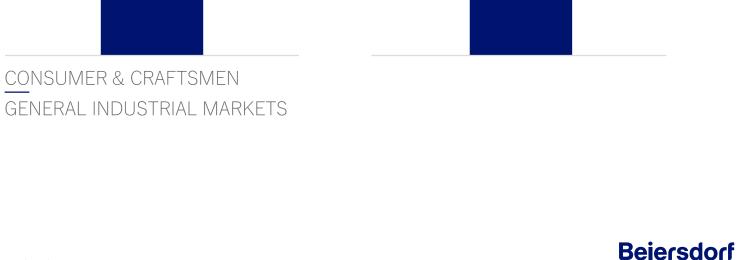
- LA PRAIRIE WELL AHEAD OF THE SELECTIVE SKIN CARE MARKET
- GOOD PERFORMANCE IN JAPAN, INDIA, AUSTRALIA, SOUTH AFRICA, AND INDONESIA
- CHINA SKIN CARE MODESTLY GROWING WHILE HAIR CARE CHALLENGED



April 30, 2019 | Quarterly Statement January - March 2019Page 10© Beiersdorf AG. This document contains confidential information which is legally privileged.

PRINT AND PAPER

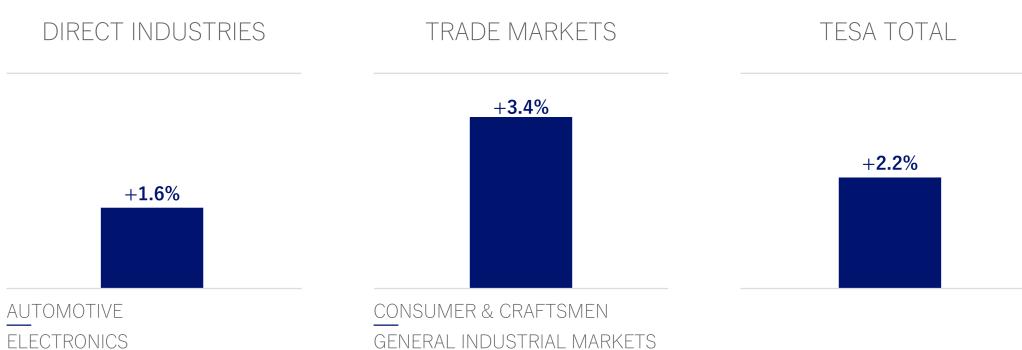
BUILDING SUPPLY











WIN WITH SKIN CARE – FACE CATEGORY

NEW LAUNCHES DRIVE GROWTH


NIVEA CELLULAR ELASTICITY OFF TO A SUCCESSFUL START IN EUROPE

NIVEA CELLULAR 3IN1 CARE CUSHION SUCCESSFUL IN ITS SECOND YEAR

PREMIUMIZATION: PRICE POINTS MATERIALLY ABOVE-AVERAGE (€15-20)

EUCERIN ANTI-PIGMENT DUAL SERUM REACHES LEADERSHIP POSITION IN HYPERPIGMENTATION







WIN WITH SKIN CARE – LA PRAIRIE

+28.7% DESPITE PRIOR-YEAR HIGH COMP

DRIVEN BY TRAVEL RETAIL IN ASIA AND LOCAL MARKETS

INNOVATION: PLATINUM RARE CELLULAR LIFE-LOTION

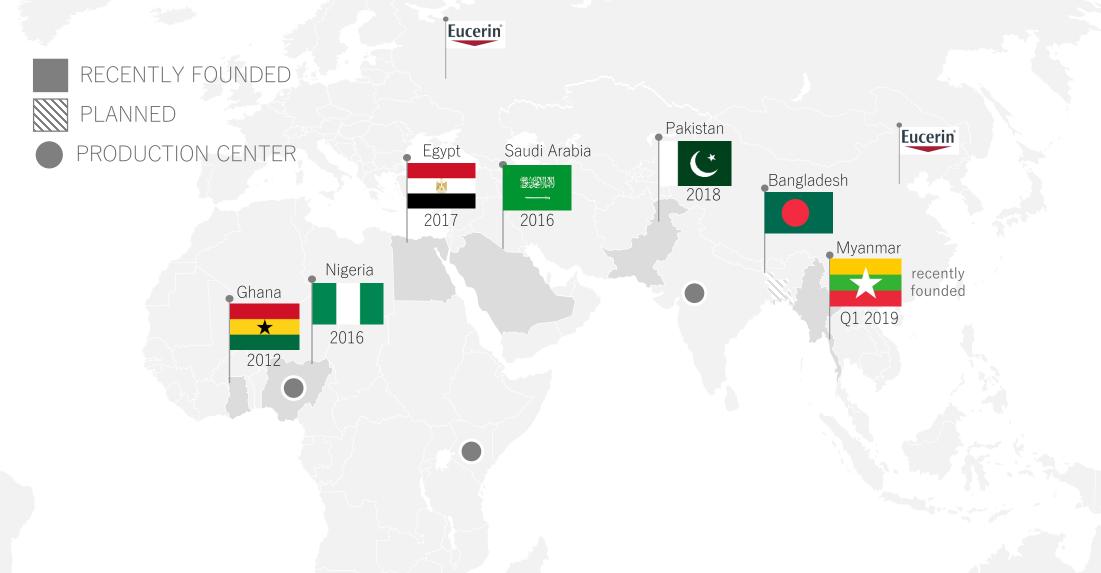
SKIN CAVIAR CONTINUES TO PERFORM







ACCELERATE IN WHITE SPOTS



GUIDANCE 2019

CONSUMER

- SALES GROWTH 3-5%
- EBIT MARGIN 14-14.5%

TESA

- SALES GROWTH 3-4%
- EBIT MARGIN SLIGHTLY BELOW
 PREVIOUS YEAR

TOTAL GROUP

 \rightarrow

 \rightarrow

- SALES GROWTH 3-5%
- EBIT MARGIN AROUND 14.5%
- PAT MARGIN SLIGHTLY BELOW
 PREVIOUS YEAR

2018 DATA FOR REFERENCE (EXCLUDING SPECIAL FACTORS):

- CONSUMER EBIT 15.3%
- TESA EBIT 15.7%
- GROUP EBIT 15.4%
- GROUP PROFIT AFTER TAX MARGIN 10.5%

Note: Sales development is on an organic basis - profit development is based on ongoing operations









QUARTERLY STATEMENT – JANUARY – MARCH 2019

April 30th, 2019

